

MODEL 66600

CARRIAGE HOUSE STEEL

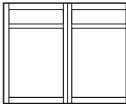


Choose Your Style 1

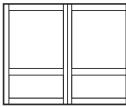
All door top sections are available in arched or square designs.

Double car door designs are equivalent to 2 single-car doors side by side.

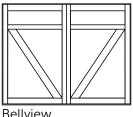
Square Top

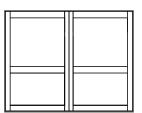


Arlington

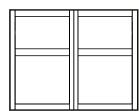


Richmond

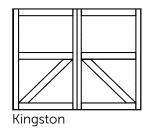


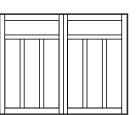


Ashburn

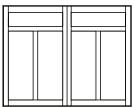


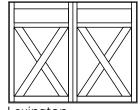
Savannah



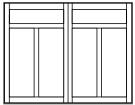


Brunswick

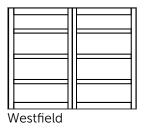


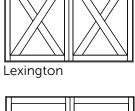


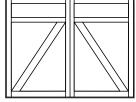




Somerset

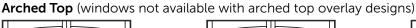


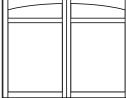




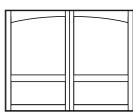
Springfield

Bellview

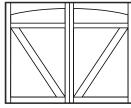




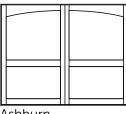
Arlington



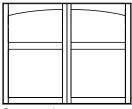
Richmond



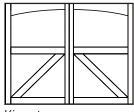
Bellview



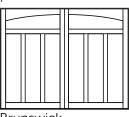
Ashburn



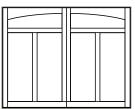
Savannah



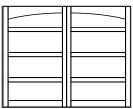
Kingston



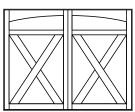
Brunswick



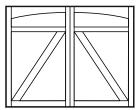
Somerset



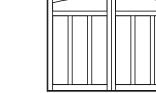
Westfield



Lexington



Springfield

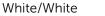


2 **Choose Your Color**

DecaTrim[™] II overlays are provided in White only. For a two-toned look, choose from, Almond, Taupe, Brown or Black as shown below.







Almond/White







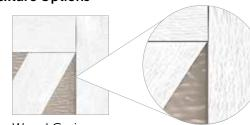
Brown/White

Black/White

Actual colors may vary from brochure due to fluctuations in the printing process. Always request a color sample from your Dealer for accurate color matching.

DecaTrim[™] II Overlay Texture Options





Smooth

Wood Grain

3 **Choose Your Windows**

Window patterns are shown for a typical single-car door. Spacing of windows may change depending on door size. Not all windows are available in all door sizes.

Routed windows

Routed windows are only available with smooth overlay trim.

Clear Long	Stockton Arch	Stockton
Somerton	Wyndbridge	

Framed Insert windows

Framed Insert windows are available for both smooth and wood grain overlays.

	aith ai
ng	Stockton Arch
I IIInn	







Stockbridge

Stockbridge

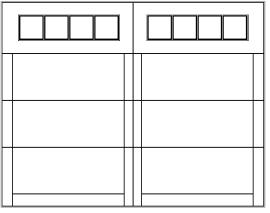
Somerton

Clear Lo



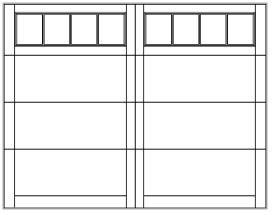
Window Comparison

Doors built with the **Routed windows** use a clean top section design where the wood overlay is routed from a wood face panel.



Arlington panel with Routed Stockbridge windows

Doors with **Framed Insert windows** use a classic wood door design with the top section constructed from wood overlay boards.



Arlington panel with Framed Insert Stockbridge windows



Choose Your Hardware

Two Spear pull handles and one bottom lift handle are included for single car doors. Double car doors come with two sets of decorative hardware (four Spear pull handles and two bottom lift handles). Decorative hinges are also available, please see dealer for details.

Spear

Additional hardware designs are shown below.



Arrow





Barcelona





Fleur-de-Lis



unique. durable. stylish.

Made with two layers of steel, polyurethane foam insulation and DecaTrim™ II Overlays.

The Model 6600 is not only durable, but a unique way to add style and curb appeal to your home.



Brunswick panel, White finish, Routed Stockton windows, Decorative hardware

PERFORMANCE FEATURES



Insulation

Model 6600 comes with foamed-in-place polyurethane insulation with an R-value of 12.12*, which can improve the thermal efficiency of your garage space, reduce street noise and make the door operate more quietly.

Durable DecaTrim™ II Overlays

These overlay boards are specially treated to resist termites, weather and fungal decay.

Joint Seals

Snug fitting tongue-and-groove section joints reduces wind and weather from entering the garage.



High Cycle Spring Option

Choose a 25,000 cycle spring for almost twice the life of a standard torsion spring.

Heavy Duty Hinges

Attractive 14-gauge heavy duty hinges provide maximum strength between sections, stability and smoother door operation.

Quiet Rollers

Ball-bearing rollers with nylon wheels and solid steel shafts provide years of smooth, quiet and dependable service.


wind SAFE

Windsafe™

Available with optional hardware and reinforcement for high-wind regions. Please consult your dealer for details.

Warranty

Model 6600 offers a Limited Lifetime Warranty on the steel skin. Two year warranty against delamination on factory attached overlay material. See full text of warranty for details.



Garage Door Design Center

To see this door on your home, visit **wayne-dalton.com** and try our Garage Door Design Center. Upload a photo of your home and experiment with panel designs, color options, window styles and decorative hardware designs. Instant curb appeal awaits you with just a click of your mouse.



2501 S. State Hwy. 121 Bus., Ste 200 Lewisville, TX 75067

wayne-dalton.com



DISTRIBUTED BY:

© 2018 Wayne Dalton, a Division of Overhead Door Corporation. Consistent with our policy of continuing product improvement, we reserve the right to change product specifications without notice or obligation. Item 351657 03/18